






#### MARILYNAILS, THE GEL-SPECIALIST

Modern and reliable gels and gel polishes for professionals who want to provide quality service at an affordable price.

Gels with love - from Marilyn to you

# BUILDER GELS

RELIABLE BUILDING GELS DEVELOPED FOR PROFESSIONAL SALON WORK. FOR BOTH UV AND LED TECHNOLOGY.



ARLY ALS®
Gels with Love

#### TRANSPARENT BULIDER GELS

EASY TO USE, MODERN BUILDER GELS

#### ArchiTech - ClearGel

PROFESSIONAL TRANSPARENT BUILDER GEL

#### fragrant

Medium density, water-clear building gel, specifically for salon work. Easy to handle, excellent bending, yellowing-free material.

Curing time 3 minutes in UV, 1-1.5 minutes in LED Bending time in UV 20-25 sec, in LED 10-12 sec





ArchiTech

#### Elasto - ClearGel

SOFTER BUILDER GEL

#### fragrant

For those who like softer materials. Transparent builder gel what is ideal for refilling. It is also ideal for decorations because of its texture.

Curing time 3 minutes in UV, 1-1.5 minutes in LED Bending time in UV 20-25 sec, in LED





Flasto



#### NAIL BED EXTENSION GELS

NATURAL NAIL BED COLOR. BUILDER GELS WITH GOOD COVER PROPERTIES

#### CoverPink - CoverGel

MEDIUM DENSITY NAIL EXTENSION BUILDER GEL

Natural nail bed color, medium density nail bed extension gel. It is ideal for long-term growth-free growth: it covers at the smile line and creates a homogeneous transition at the back skin fold.

Curing time 3 minutes in UV and 1.5 minutes in LED





CoverPink

#### EasyFill - CoverGel

SLIGHTLY TRANSPARENT REFILL / NAIL BED EXTENSION BUILDER GEL

More transparent, natural nail bed color building gel for super-fast, nice refilling, but even for building. (Without Clear material)

Curing time 3 minutes in UV and 1.5 minutes in LED Bending time in UV 30-35 sec, in LED 10-12 sec





EasvFill

#### ArchiTech - CoverGel

DENSE NAIL BED EXTENSION BUILDER GEL

A more dense, natural nailbed extension gel. It doesn't flow of and it is a good replacement for ClearGel and CoverGel. The work is no longer difficult in the summer heat thanks to its perfect texture.

(Without Clear material)

Curing time 3 minutes in UV and 1.5 minutes in LED Bending time in UV 30-35 sec, in LED 10-12 sec





ArchiTech

#### PINK AND WHITE BUILDER GEL

DAZZLING WHITENESS. IT HAS PERFECT COVERAGE EVEN IN A THIN LAYER FOR SPECTACULAR FRENCH NAILS.

#### French - PinkGel

SLIGHTLY COVERING PINK BUILDER GEL

Medium-dense builder gel for raising nail beds or even building the whole nail. Very strong, fast-curing gel; therefore, it should be used thinner or preconditioned in the light scattered in front of the lamp to avoid burning.

Curing time 3 minutes in UV, 1-1.5 minutes in LED Bending time in UV 25-30 sec, in LED 10-12 sec





French

#### French Gel - SnowWhite

SNOW WHITE, MEDIUM SENSE BUILDER GEL Medium density, highly pigmented snow white builder gel. It covers perfectly even as a thin layer. Thicker material application is not a problem either, French Gel

Curing time 3 minutes in UV and 1.5 minutes in LED

- SnowWhite still binds perfectly.





French

#### ArchiTech Gel - SnowWhite

SNOW WHITE, MEDIUM SENSE BUILDER GEL

Thick and highly pigmented very bright white builder gel, but easy to handle. Thanks to the thickness, the product will not flow during work.


Cure time: 3min (UV), 1,5min (LED)





ArchiTech

# COLOR GELS



ARLY ALS®
Gels with Love

# COLOR GELS IN BRIGHT VIVID SALON FAVORITE COLORS

VIVID COLORGEL

Use these super brightly colored gels built into the free edge or even on the entire surface, depending on what effect you want to achieve. Beautiful, vibrant shades - only your imagination can set the limit.

Curing time 3 minutes in UV, 1-1.5 minutes in LED



Sign explanation for colors


**G** glitter

M metallic





# COLOR GELS



ARLY ALS®
Gels with Love

# SUPERPIGMENTED, NON-CLEANSING COLOR GEL

FULLPIGMENT - COLORGELFREE

Use superpigmented gels in 1 or 2 thin coats, depending on what effect you want to achieve. They fully cure, they do not need to be cleansed. They are also perfect for decorations, gel paintings and even for full coverage.

Curing time 3 minutes in UV and 1.5 minutes in LED




Sign explanation for colors

FG fine glitter





# DECOR GELS



# NON-CLEANSING GELS FOR DECORATION AND PAINTING

DECORGELS

#### MaxPaint ColorGel Free

Maximum pigmented non-cleansing color paint gel. A denser gel than the FullPigment color gel, available in five basic colors, so more colors can be mixed from them. Use MaxPaint paint gel in a very thin layer for surface decoration. For painting flowers, contour lines and other vivid motifs. They bind fully cured, they do not need to be fixed.

Curing time 3 minutes in UV and 1.5 minutes in LED





#### 3Dimension ColorGel Free

Extra thick color gels for 3D effect, without cleansing. These color gels can be used to create three-dimensional decorations, which are also cure thickly. It is easy to handle and essential for the design of certain shapes due to its slightly more elongated texture. They can be mixed with FullPigment color gels to achieve the desired color.

They fully cure, they do not need to be cleansed.

Curing time 3 minutes in UV and 1.5 minutes in LED







ARLY ALS®
Gels with Love

Sign explanation for colors

**G** glitter

FG fine glitter

# THREE PHASED GEL POLISHES

GELFLOW

Excellent coverage, perfectly durable for 2-3 weeks, three-phase gel polish shades, in a unique black bottle. Use BaseFlow thinly as a base, then apply 2 layers of color and mirror-gloss TopFlow or TopFlow Free.

Curing time in UV 2-3 minutes, in LED 1 minute







# THREE PHASED GEL POLISHES

Sign explanation for colors


FG fine glitter

N neon

GELFLOW

Excellent coverage, perfectly durable for 2-3 weeks, three-phase gel polish shades, in a unique black bottle. Use BaseFlow thinly as a base, then apply 2 layers of color and mirror-gloss TopFlow or TopFlow Free.

Curing time in UV 2-3 minutes, in LED 1 minute



#### THREE PHASED **GEL POLISHES**

Sign explanation for colors

glitter G

FG fine glitter

neon

Excellent coverage, perfectly durable for 2-3 weeks, three-phase gel polish shades, in a unique black bottle. Use BaseFlow thinly as a base, then apply 2 layers of color and mirror-gloss TopFlow or TopFlow Free. Curing time in UV 2-3 minutes, in LED 1 minute



Luring Lips



- 39G -Festive Red



- 40G -Rocking Ruby



- 41G -Midnight Miracle



- 42 -Royal Blue



Natural Latte





- 45 -Mango Madness









Sweet Sugarcoat



- 50 -Candy Impact



- 51N -Pink Dominance



- 52 -Femme Fatale Bumblebee











# BASE- & TOP GELS



ARLY ALS®
Gels with Love

#### BASE AND TOP GELS FOR RELIABLE WORK

#### BaseFlow

The base layer of GelFlow. The nail will not lift for 2-3 weeks.

Curing time in UV 2 minutes,

1 minute in LED



#### ArchiBase Gel

Extra strong grip gel to make sure the nails don't lift. Use it under the builder gel to achieve the perfect grip.

Curing time in UV 2-3 minutes, 1 minute in LED



#### **TopFlow**

Mirror-gloss, soak-off, felxible, cleansing GelFlow top gel.

Curing time in UV 2-3 minutes,

1-1.5 minutes in LED



#### ArchiTop Gel

A non-cleansing, flexible super-gel for nails that shine like jewelry. It is yellowing-free and binds quickly thanks to its ingredients.

Curing time in UV 2-3 minutes, 1 minute in LED



#### TopFlow Free

Renewed, its texture is even more manageable compared to the previous version, it does not yellow the white colors, it does not bluish the dark colors.

Curing time in UV 2-3 minutes,

1-1.5 minutes in LED




# MARLYNALS FIBERFLOW Hardener 7mi-0.24 FLOZ P.

# FIBERFLOW Hardener

A base and strengthening gel with extra strong grip. Thanks to the synthetic silk fibers in it, it provides the longest adhesion to date even for weaker nails.

It also cures in UV and LED

# GEL ONE





#### ONE PHASE GEL POLISHES

Perfect coverage in just one step, for those who who love vivid colors. Due to the special developement, it doesn't need any cleansing nor top gel. Use it one or two layers.

Cure time: 3 min (UV), 1-1,5min (LED)



#### ONE PHASE GEL POLISHES

Sign explanation for colors

**G** glitter

FG fine glitter

N neon

Perfect coverage in just one step, for those who who love vivid colors. Due to the special developement, it doesn't need any cleansing nor top gel. Use it one or two layers.

Cure time: 3 min (UV), 1-1,5min (LED)



#### ONE PHASE GEL POLISHES

Sign explanation for colors

**G** glitter

FG fine glitter

N neon

Perfect coverage in just one step, for those who who love vivid colors. Due to the special developement, it doesn't need any cleansing nor top gel. Use it one or two layers.

Cure time: 3 min (UV), 1-1,5min (LED)



# GLITTER AND HOLO POWDERS



#### GLITTER AND HOLO POWDERS



- MN glitter powder 1 - white pearl mirror



- MN glitter powder 2 - greenish golden orange iridescent powder



- MN glitter powder 3 -*Pinkish-red light* 



- MN glitter powder 4 - holo silver



- MN glitter powder 5 - holo purple



- MN glitter powder 6 holo black

# PREPARATORY AND ADDITIONAL LIQUIDS, NAIL & SKIN CARE



#### M Cleanser

Effective cleanser liquid for gel polishes or gel nails. The result is perfect and shine surface. Use it with soft nail wipes.



#### Remover

#### Scented

Fast remover which could carefully remove the GelFlow and GelOne gel polishes.



#### Cuticle Oil – Marzipan

Skin care oil which has a luscious marzipan smell.



#### Cuticle Oil – Pineapple

Skin care oil which has a delightful pineapple smell for those, who love the exotic fruit scents.



#### M Prep

dehydrator, degreaser, desinfectant liquid for preparing the natural nail plate. Wait for drying before you start working with other materials.



#### M Primer

For troubled nails (optional)

Preparation liquid with acid in it. It helps with the cohesion and dehydrates the nail even in the deeper levels. Make sure that the product isn't contacts the skin. Wait for it to dry before using any other product!




#### **Acid Free Primer**

Helping create a strong cohesion. Use it in a thin layer. It makes the surface a bit sticky, and you don't have to wait for it to dry, like the others, you can use any material on that right away. If you use M Primer before, this will be the last step.



# **BRUSHES**





#### **BRUSHES**

RELIABLE, QUALITY BRUSHES. EASY-TO-USE, EASY-TO-HANDLE WITH WOODEN HANDLES.

#### Brush M0

Developed for decorations and drawing precise, thin lines



#### Brush M2

With natural hair for art decorations



#### Brush M4

Developed for building smaller gel nails and decorations



#### Brush M6

Developed for building gel nails



#### Brush M7

The top is more wide, more strong for thick builder gels.



#### MA Brush

The edge of the brush is diagonal, developed to make a perfect smile line.



# FILES



ARLY ALS®
Gels with Love

### FILES FLEXIBLE AND DURABLE GRAINS

#### 100/100

Filing edges and material removing



#### 150/150

For shaping and for make the tip so thin to be equal the level of the natural nail plate.



#### 180/180

preparing and softening



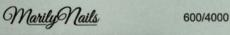
# Fine Buffer 100/180

Thick sponge-like fine buffer



### Diamond-shine fine buffer

Softer grains than usual 2 step fine buffer for the nail to shine bright like a diamond.



#### Fine Buffer 180/180

For softening and preparing



#### Buffer 120

Buffing and preparing





## TABLE PLATE With Marily Nails Logo

Disposable table plate for everyday salon work.



#### **OMBRE Sponge**

Small Sponge which can make easier to make a perfect color transition using the MaxPaint Colorgel Free product line.



We improved our form to be more thin and have more strong stickiness which could provide you more easier work with them either for longer or shorter nails.



After drying, it will become a bit rubber like material. It can be helpful if you don't want any materials for the skin.



# Natural Salon Tip 50 pcs

10 SIZES



#### Natural Tip Glue

Strong glue with brush for tips.







#### Mixing Palette

This box with unique design and 24 pcs of mixing spot where you can place there your favorite art brush as well. If you would like to store your already mixed colors away from the light, this is the perfect choice.



#### Palette

white and clear

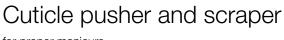


#### M Remover Foil

Remover foil for removing GelOne, Gel Flow and other soak-off products. On one side of the foil there's a fixed soft wipe for the best result.









#### Spatula

Mixing spatula for mixing color gels.



#### **Apron**

Water repellent and dust resistent dark grey apron with pockets and Marily Nails logo on it.



#### Mixing Jar

Jar with top in 2 colors: white and clear.



#### Towel

with embroidered logo



#### Soft Nail Wipes





#### **LAMP**

#### MYLOVE UV/LED Lamp

This light structured product can handle the everyday salon work. We specially developed for materials which cure for UVLED lights. You can use for nails and toes whichever you would like to work on.

Thanks to the special attributes this is the perfect choice for beginners and professionals as well.

- touch sensor control
- motion censored on/off switch
- digital display
- auto fan
- 24 pcs build-in UVLED bulbs
- 5 operation possibility





